PETER MUNCKTON - CHIEF ECONOMIST WEEK ENDING 10TH DECEMBER 2021



Key points

- Business investment is on track to rise strongly in Australia this year;
- That is good news as it will boost productivity growth;
- Part of the reason for stronger business investment is cyclical;
- But there has been a sustained strong rise in spending on digitisation that is likely to continue in coming years.

Summary

Typically weak economic growth would see firms' take a seat on the sidelines. But this time things really are different. Firms are looking to substantially increase the size of their capex budgets. Spending on building and structures could be strong. But budgets for equipment purchases are expected to be even stronger.

Stronger business investment is unambiguously a good thing. Total investment in the economy (as a proportion of GDP) has been trending down over recent years, one of the causes of slowing productivity growth. The decline of investment has mainly reflected weaker capex spending by firms'. This has been partially offset by stronger Government investment on infrastructure and defence spending.

One area where business investment has been consistently strong over recent years has been on IT. Spending on 'hardware' (computers) has generally been trending up although there was a period when it declined (relative to GDP) a reflection of the weaker economic outlook and the fall in capex spending more generally. But there has been a sustained strong trend rise in spending on software ('digitisation'), one that has been impervious to cyclical movements in the economy.

The trend rise in software spending (and IT more generally) has a lot further to run. Software spending in the US is twice as big (relative to the size of GDP) as it is in Australia. Another reason is that the rate of online spending in Australia is less than half of what spent in China and the UK.

A lot of the digitisation focus to date has been about online becoming another distribution channel. But there are significant productivity gains to be made by digitising the 'Back Office'. For example, about one half of firms have no automated IT links. While about one-third have automatic links for invoicing or payments, less than one fifth have automatic links to suppliers or their logistics.

Investing for the future

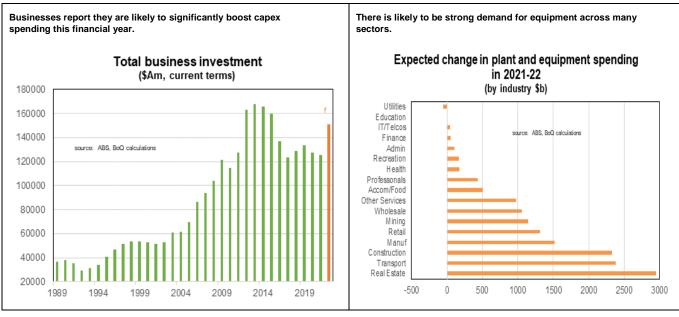
Recently we found out that the Australian economy in the September guarter recorded its third largest quarterly decline on record (data on quarterly GDP growth began in 1959). Typically such a large hit to the economy would see firms' take a seat on the sidelines until there was clear signs that business activity was on the improve. But this time things really are different. The Government and the RBA have successfully absorbed the blow to private sector incomes that typically comes from weak economic growth. This meant that once lockdowns came to an end there was plenty of money to spend.

All of this extra spending has meant firms have wanted to up the size of their capex budgets. Government incentives have also played a role, as have low interest rates. Many firms have plenty of cash in the bank and profit margins in many sectors are high. Banks' are happy to lend. A recent ABS survey suggested that business investment could be up almost 20% this financial year.

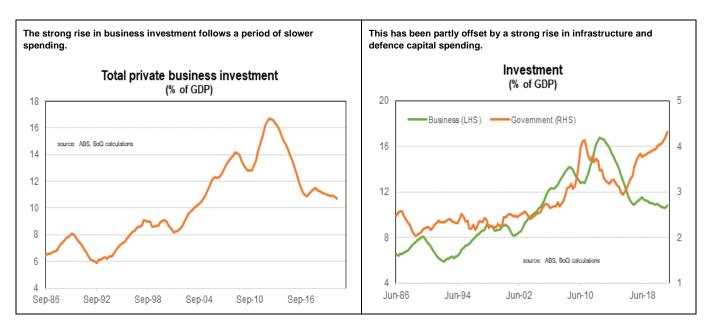
Firms indicate that spending on building and structures could be strong. But budgets for equipment purchases are expected to be even stronger. Equipment spending will be strong across most sectors, but particularly in the real estate, construction (reflecting the big residential construction boom) and Transport and Warehousing (due to higher demand for storage due to increased online shopping) industries.

PETER MUNCKTON – CHIEF ECONOMIST WEEK ENDING 10TH DECEMBER 2021





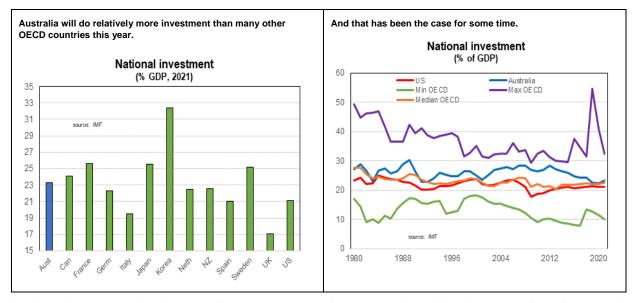
That business investment is on track to rise substantially this financial year is unambiguously a good thing. Total investment in the economy (as a proportion of GDP) has been trending down over recent years, one of the causes of slowing productivity growth. The decline of investment has mainly reflected weaker capex spending by firms'. This has been partially offset by stronger Government investment on infrastructure and defence spending. Much of the slowing of business investment was a result of the end of Australia's largest-ever mining boom and the general uncertainty about the economic outlook post-GFC.



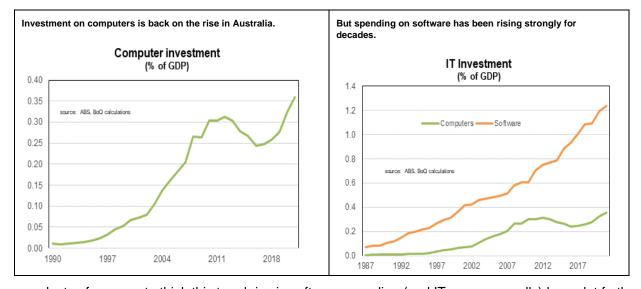
While Australia's national investment rate has declined over recent years it has remained above most OECD countries. That typically is the case as Australia has historically enjoyed faster economic growth, stronger population increase and has a larger mining sector (mining is a very capital intensive sector). Investment rates are higher in Japan and South Korea (larger manufacturing sectors) and smaller in the UK (bigger service sector, particularly finance).

PETER MUNCKTON – CHIEF ECONOMIST WEEK ENDING 10TH DECEMBER 2021





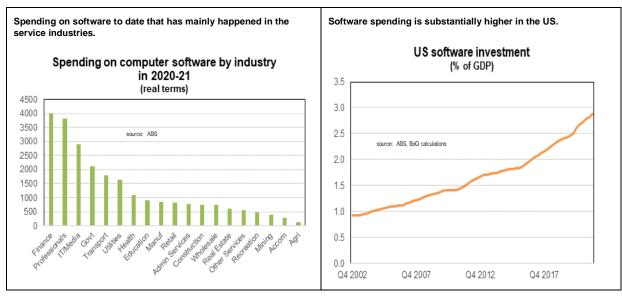
While business investment has been weak over recent years' one area where it has been consistently strong has been on IT. Spending on 'hardware' (computers) has generally been trending up although there was a period when it declined (relative to GDP) a reflection of the weaker economic outlook and the fall in capex spending more generally. But there has been a sustained strong trend rise in spending on software ('digitisation'), one that has been impervious to cyclical movements in the economy. To date software spending has been strongest in the faster-growing service sectors (Finance, Professionals, IT), as well as the Government.



There are plenty of reasons to think this trend rise in software spending (and IT more generally) has a lot further to run. Software spending in the US is twice as big (relative to the size of GDP) as it is in Australia, although that may partly reflect that the US has a substantially larger technology sector.

PETER MUNCKTON - CHIEF ECONOMIST WEEK ENDING 10TH DECEMBER 2021

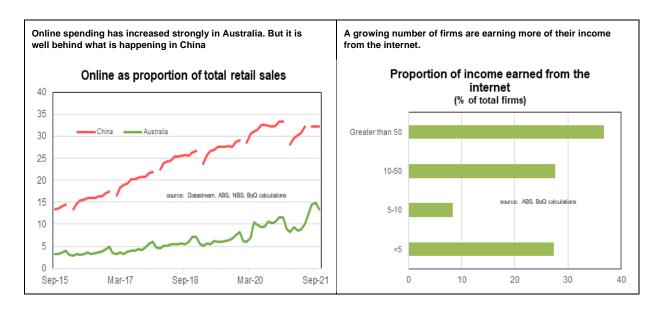




Another reason to expect a rise of spending on digitisation is the increasing proportion of household spending that is occurring online. While that rate of spending has risen sharply in Australia (particularly since the pandemic) it is less than half of what spent in China and the UK (although the proportion of online sales is around the same pace as in the US).

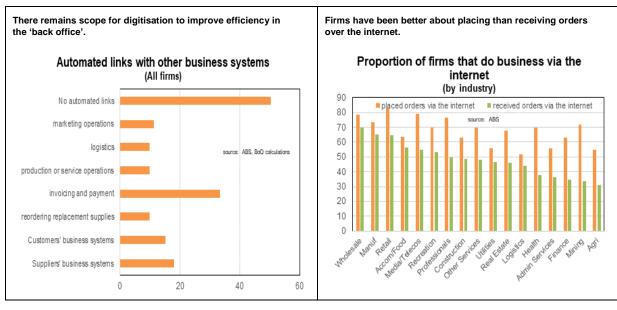
Firms are also benefitting in this change in consumer behaviour, with over one-half of companies earning at least 10% of their revenue from online (small firms in particular benefit from online sales). But over one quarter of firms earn less than 5% selling online. The proportion of firms receiving orders online is lower than the proportion of firms doing the ordering. That proportion is particularly low in agriculture and mining, probably reflecting that there are few buyers for the products sold.

A lot of the digitisation focus to date has been about online becoming another distribution channel. But there are significant productivity gains to be made by digitising the 'Back Office'. For example, about one half of firms have no automated IT links. While about one-third have automatic links for invoicing or payments, less than one fifth have automatic links to suppliers or their logistics.



PETER MUNCKTON – CHIEF ECONOMIST WEEK ENDING 10TH DECEMBER 2021





Business investment is on the rise in Australia. Mostly that reflects the strong cyclical improvement in the economy at a time of very low interest rates, easy access to finance and government incentives. After a period of weak capex spending this rise of investment is welcome as it will play an important role in boosting Australia's productivity growth.

But beyond the cyclical shift of business investment there is the trend story of the strong rise of spending on digitisation. Spending on software has jumped particularly sharply over the past decade. And there are good reasons to think that further strong rises are likely over the next decade.

This is my last note for the year. I wish everyone a fantastic festive season, and a wonderful 2022.

We live in interesting times.

Regards

Peter Munckton
Chief Economist
Bank of Queensland

BOQ | Level 22 Chifley Towers Sydney NSW 2000

Twitter: @petermunckton

Email: peter.munckton@boq.com.au

Bank of Queensland Limited ABN 32 009 656 740 Australian Credit Licence Number 244616 (BOQ). BOQ will not provide you with advice in relation to the establishment, operation and structure of your self-managed superannuation fund (Super Fund). Nor will BOQ provide you with advice in relation to the investment strategy of your Super Fund. You should seek independent advice from a qualified professional on these matters. Terms and conditions may apply to individual products and services. The material in this presentation may contain general advice. This material has been prepared without taking account of your objectives, financial situation or needs. The content of this presentation is for information only and is not an offer by Bank of Queensland Limited ABN 32 009 656 740 (BOQ) to provide any products and services. BOQ makes no representations or warranties about the accuracy or completeness of the content contained in this presentation. BOQ recommends that you do not

PETER MUNCKTON – CHIEF ECONOMIST WEEK ENDING 10TH DECEMBER 2021



rely on the contents of the presentation, that you consider the appropriateness of any advice before acting on it and that you obtain independent professional advice about your particular circumstances. You should obtain and consider the relevant terms and conditions or Product Disclosure Statement (PDS) before making any decision about whether to acquire or continue to hold any products. All other terms and conditions or PDS and Financial Services Guide (FSG) are available at any BOQ branch.

"NOTICE (You must not remove this notice from this email)